

Lighting effect

First layer of basic, general illumination

General


Design By La Invisible


The Bigger ceiling light is characterized by its large dimensions, more than 40 inches in diameter, making it ideal for installation in very tall ceiling rooms. It provides a diffused natural light as if it were a skylight.

Spec sheet

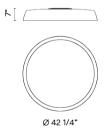








Installation type	Surface
LED	CRI>90 12827 lm 137 2700 K / 3500 K / Tunable White
Driver	Constant Current 1050 120~277 V V 50~60 Hz HZ
	[LED][P20][Multi-volt]; (1) u [50-60Hz]
Application	Ceiling Fixtures
Packaging	Вох
	Gross weight Net weight



Min. Quantity, upcharge and extra lead time apply

Design By La Invisible

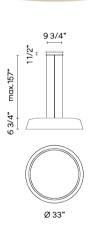


The Bigger pendant light is characterized by its clean and lightweight design. The aluminum shade is suspended by thin steel cables and offers intense, pointed downward light.

Spec sheet

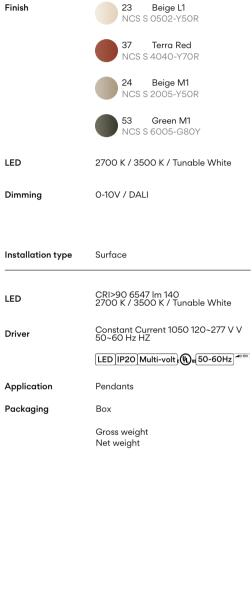






undefined: undefined

Any modifications require a minimum order quantity and extra lead time



Lighting effect General

First layer of basic, general illumination





 $\bigvee | \exists | \land$

Design By La Invisible

Bigger appears weightless thanks to being suspended by ultra-thin cables, which contrasts with its large dimension. The Bigger pendant provides a practical solution for spaces where a lower lighting source is required, bringing the light closer to a specific activity zone.

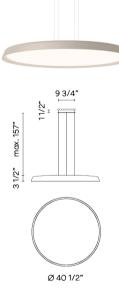
Spec sheet



Lighting effect General Flat Diffuser

First layer of basic, general illumination





undefined: undefined

Any modifications require a minimum order quantity and extra lead time



Design By La Invisible

Bigger is a pendant that stands out thanks to its large dimensions, perfect for large spaces where intense and uniform downward light is required.

LED

Driver

Application

Packaging

Lighting effect

First layer of basic, general illumination

General

Spec sheet









Any modifications require a minimum order quantity and extra lead time